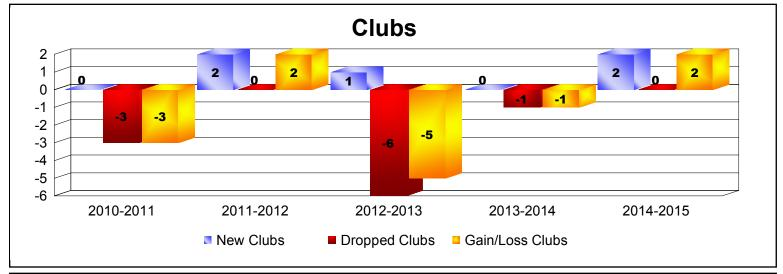
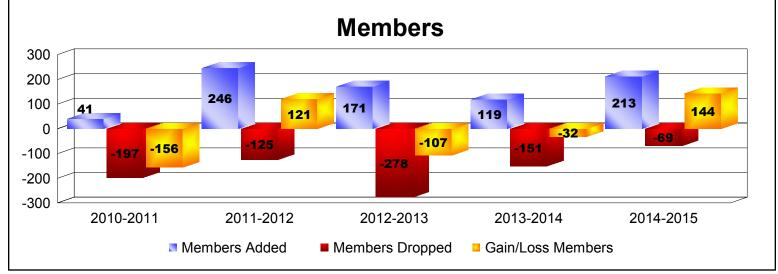
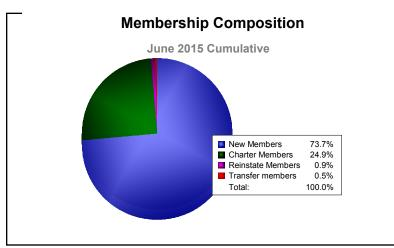
District R 2

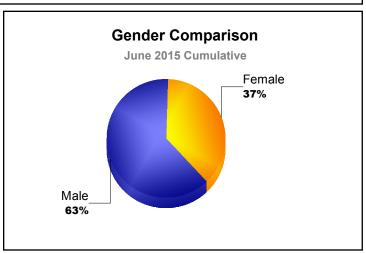
As of June 2015 Cumulative

Year	New Clubs	Dropped Clubs	Gain/ Loss Clubs	New Members	Charter Members	Reinstate Members	Transfer Members	Total Member Added	Total Members Dropped	Gain/ Loss Members
2010-2011	0	-3	-3	37	0	3	1	41	-197	-156
2011-2012	2	0	2	108	41	97	0	246	-125	121
2012-2013	1	-6	-5	73	25	71	2	171	-278	-107
2013-2014	0	-1	-1	69	13	37	0	119	-151	-32
2014-2015	2	0	2	157	53	2	1	213	-69	144
Average	1	-2	-1	89	26	42	1	158	-164	-6









MBR0065 Page 1 of 1 7/23/2015 9:12:42AM